
















As a Graphic Designer,
Enthusiastic, self-motivated
individual who is passionate about
all aspects of design to acquire
a position where my passion,
knowledge, and skills in graphic
design would be valuable asset.
Great ability to work and perform well
in team environments.

DOWNLOAD RESUME

















### CHARACTER DRAWING





# ILLUSTRATION











### SNOWBOARD DESIGN

The Korean traditional mask is a unique dichotomous symbol, embodying the significance of tradition while allowing the wearer to realize full self-expression and liberation. This snowboard was designed based on the traditional Korean mask which is "Yangban Tal", "GaksiTal" and "MorkJung"

The traditional Korean mask is known to get rid of evil spirits and wish for great abundance and I wanted to incorporate that element into the snowboard. While the original mask has a simple colour, I used more various and colourful "Obangsaek" colours to modify the design to stand out more.











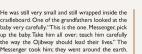


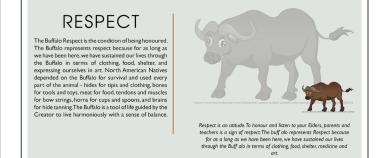






























### PRINT DESIGN





### DREAMCATCHER


It is a native American traditional magical art that has the myth that it will catch a nightmare when you hang it near a bed, such as a window.

According to legend, an old woman was looking at a spider who was squeezing a spider's web by the bedside.

The feathers give a good dream, and the thread in the circle is a spider web that acts as a net for nightmares.

#### In this work,

For the background, I used two colour, green and bagie colour, to express the feelings of being comfortable, warm and represent the peace and comfortable nature. On the cover page, I used native two Indian drawings using colour of bagie and green tone to create feelings of nature. I simply added a drawing of each spirit animal of Seven Grandgather Teaching on each page. I did not use any pattern for the background but kept it simple. On the last page, I put a dreamcatcher, a handmade ornament based on a ring made by Native Americans.


















# COOKBOOK








This book shows recipes for cooking some of the most famous Mexican cuisines with originality. I will introduce recipes for cooking traditional Mexican cuisine which will bring out the harmonious blend in the flavour. I will also show many different images of the artistic plating of each Mexican dish.

APPLICATION USED: Adobe Illustrator, Photoshop, Indesign









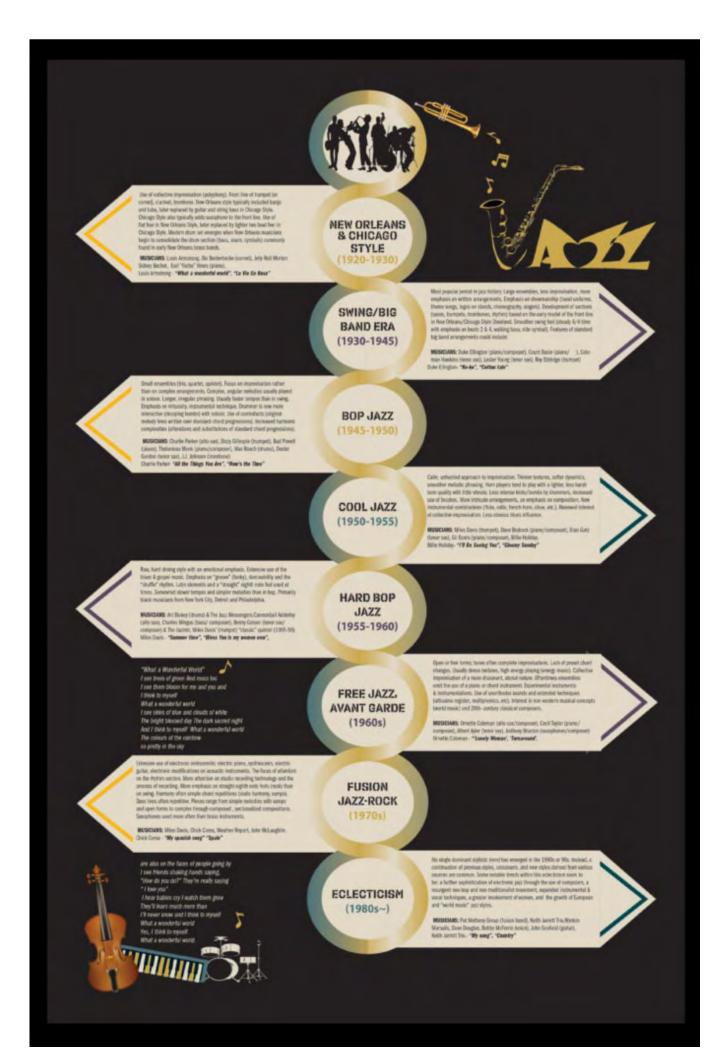












#### HISTORY OF JAZZ

The reason why I chose jazz music is because I like the impromptu

performance part of jazz and its melody and rhythm. When you put together melody and rhythm in great harmony, jazz portrays transformation and freedom. Depending on how it is played, same song can sound completely different.

I like how it allows musician to freely transform and recreate existing melodies and rhythm.

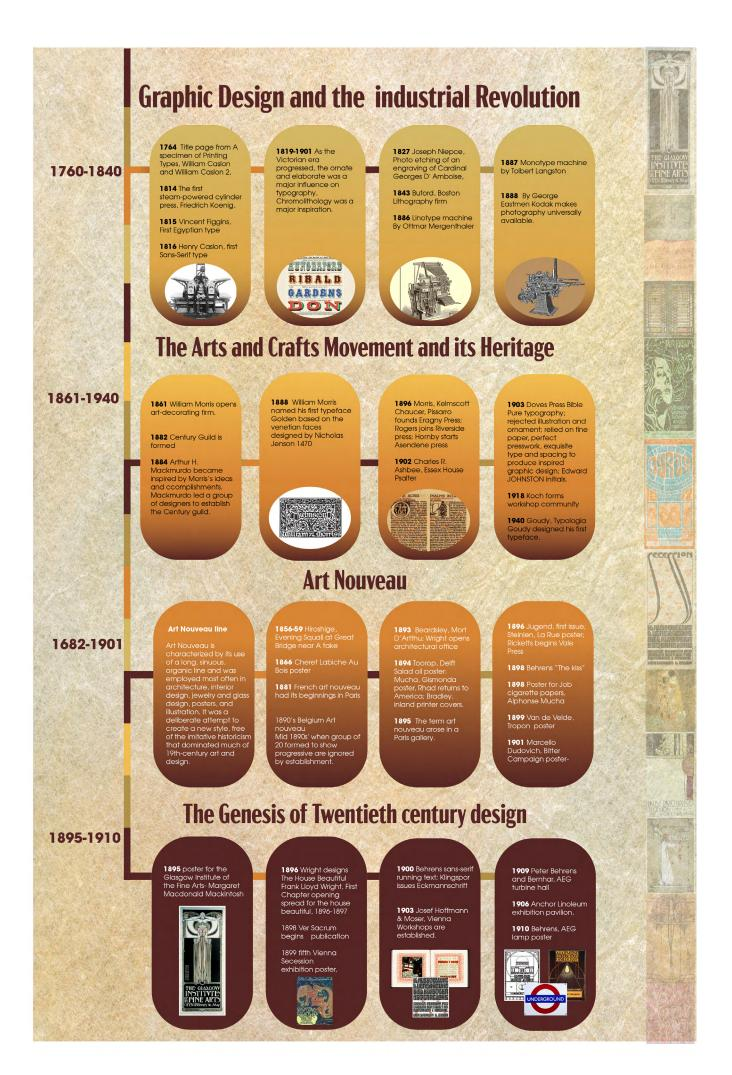
In this layout, the circles in the the middle represent the rings connecting each of the time lines. The explanation for each year were put in a rectangular box to make it look like the information board. Same color was used to colour the ring and the arrow for each year in the timeline.

### GRAPHIC DESIGN & THE INDUSTRIAL REVOLUTION

For the background, I wanted to create a feel of the old paper texture and put a border displayed on the right side of the background. The background has images that were famous during each period and the images were slightly transparent. I used the brown and yellow coloured bars to show the flow of each period. I also used different colours for the body contents of different periods.

Overall, I wanted to let people who see this "History of Infographic Design" have warm, comfortable, and secure feelings by using yellow and brown colour tone and also used a font that has a soft feel to it.

APPLICATION USED: Adobe Illustrator, Photoshop, Indesign



















LOGO: "ICONOCLAST" CAFE



I used the logo to show the name of the café "Iconoclast" which will help the viewer to identify the brand name quickly when they see it. "Ar Bonnie" typeface was used for logo sign and white colour was used for the shape of the coffee cup with brown background. I then added some border patterns, and stars that will make them look more modern and European style. The design was intended to give the customers feelings of familiarity and comfort.

## **BLENDING: CAFE**

"Iconoclast" is a European style café. I created a logo that would quickly and clearly project the message to potential consumers. I have combined the letter words together to form a coffee shape.



APPLICATION USED: Adobe Illustrator, Photoshop





Menu design, "Cafeteria" was used as our official font for the title, body copy, and subtitle. For the colour, I used a soft and warm tone of coffee colour and bright yellow colour to decorate the border pattern. Yellow colour was used for the border to create a greater contrast with the brown colour in the background


















I used a gold colour tone and a dark red tone to show a sense of luxury and elegance. The golden colour was used for designing the border and the floral ornament was drawn at each corner of the background to make the package look more elegant. The borders were used at the edges to emphasize the classic atmosphere. The dark red colour was used for the background colour and for the floral ornament pattern was drawn on the main background.



# PACKAGING DESIGN

Wine company: Chateaurora



I created the wine company named "CHATEAURORA".
Chateau is the French word for castle. I combined the word "Chateau" with the name of the area where I live, "Aurora", to make "Chateaurora"

### LOGO



I chose an oval shaped logo, and put a grape inside the oval shaped logo. Then, I put the company name at the bottom part of the logo and coloured them in yellow. I've also used yellow colour for the line surrounding the oval shaped logo at the edges. I wanted to give an overall feeling of warmth and comfort with the yellow colour.




















Jazz is a genre of music that first originated from New Orleans and started to become popular worldwide in the late 19th and early 20th century. Amongst the Jazz musicians, I choose the famous Jazz singer Tony Bennet who is well-known for songs such as "Exactly like you", "What a wonderful world", and "La Vie En Rose". The concept of my Album Cover design is the combination of Brown, tones.

The album cover should give a good visual representation and expression of the music inside the album. So, I decided to use the dark brown and bright background colour to give a big contrast colour to give a kind of mood to express the Jazz in Spring.

# ALBUM COVER DESIGN



This is the design for the album cover taken from the original movie soundtrack called "Bohemian Rhapsody".





Album Cover design has a combination of black and bloody red colour. I used Black and Red colour to bring out darkness and fearful feelings. I also wanted to further create a horror atmosphere by showing blood flowing down on the title of "Bohemian Rhapsody" on the album cover. I wanted to create more vivid visual effects by adding dark red colour to make it look like real blood.

















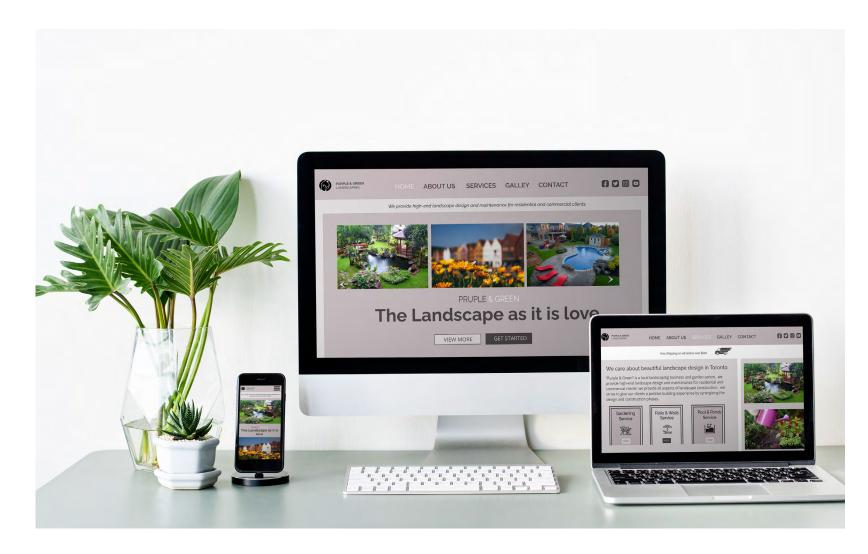






I created a logo that would quickly and clearly project a message to potential consumers by making the brand name easier to identify when they first see it. I chose a house-shaped logo which is suitable for the landscape company. I combined the house shape with the two leaves inside the house to show to consumers that the company does gardening inside the house. I also wrote down the name of the company, "Purple & Green", right beside the logo so that customers can easily see the company name besides its logo.

## WEB DESIGN



"Purple & Green" is a local landscaping business website. For the web design concept, I mostly used a green tone for the background because green is the colour of plants and trees and it also gives off a tranquil vibe and makes us feel calm and peaceful.

APPLICATION USED:Adobe Illustrator

